

# **Report to Committee**

То:	Planning Committee	Date:	January 10, 2017
From:	Wayne Craig Director, Development	File:	08-4057-10/2016-Vol 01
	Terry Crowe Manager, Policy Planning		
Re:	Referral Response: Regulating the Size of Large Houses in the Agricultura Land Reserve		

#### **Staff Recommendation**

- 1. That the staff report titled, "Referral Response: Regulating the Size of Large Houses in the Agricultural Land Reserve", dated January 10, 2017, from the Director of Development and the Manager of Policy Planning, be received for information; and
- 2. That staff be directed to conduct public consultations regarding the bylaw options presented in this report ("Referral Response: Regulating the Size of Large Houses in the Agricultural Land Reserve") regarding house size, farm home plate and setbacks, including residential accessory buildings.

m. Wayne Craig Director, Development

(604 - 247)

Terry Crowe Manager, Policy Planning (604-276-4139)

Att. 5

REPORT CONCURRENCE			
ROUTED TO:	CONCURRENCE	CONCURRENCE OF GENERAL MANAGER	
Building Approvals	M	fetreg	
REVIEWED BY STAFF REPORT / AGENDA REVIEW SUBCOMMITTEE	INITIALS:	APPROVED BY CAO	

### Staff Report

### Origin

This report is in response to a referral from the November 22, 2016 Planning Committee Meeting, which requested staff:

To examine and prepare a report on limiting the size of homes in agricultural areas based on:

- (1) The BC Ministry of Agriculture's report "Bylaw Standard for Residential Uses in the Agricultural Land Reserve" (currently entitled "Guide for Bylaw Development in Farming Areas," 2015); and
- (2) The Corporation of Delta's Zoning Bylaw, Part V, Al Zone Agriculture; and

report back by the end of January 2017.

This report supports Council's 2014-2018 Term Goal #3 A Well-Planned Community:

Adhere to effective planning and growth management practices to maintain and enhance the livability, sustainability and desirability of our City and its neighbourhoods, and to ensure the results match the intentions of our policies and bylaws.

### **Findings of Fact**

Since 1994, Richmond has been progressive in managing dwelling units in the provincial Agricultural Land Reserve (ALR) when it established a 50 m (164 ft) maximum setback for dwelling units in its Agriculture (AG1) zone. This City Zoning Bylaw requirement has been effective in ensuring that dwelling units do not encroach onto viable agricultural land beyond this setback. Since Richmond established this 50 m (164 ft) setback, it has been used by the BC Ministry of Agriculture (Ministry) in their "Guide for Bylaw Development in Farming Areas", and is incorporated in the Corporation of Delta's Zoning Bylaw for the Agriculture (A1) zone.

In 2009, the City of Richmond began re-evaluating the issue of house size and footprint in agricultural areas. During the City's Zoning Bylaw review in 2009-2010, the City's Agricultural Advisory Committee (AAC) reviewed the issue with no consensus to pursue regulating agricultural house size limits and it was determined that accessory structures should not be included within the 50 m maximum setback. Further, the farming community and others expressed that no further house size limitations should be imposed in agricultural areas.

During this time, the BC Ministry of Agriculture & Lands had a number of discussions and workshops with municipal officials about the Provincial trend towards larger homes in the ALR. A number of other municipalities such as Mission, Surrey, and Pitt Meadows attempted to introduce bylaws that would limit the size of homes on agricultural land, but were met with significant opposition. As the issue of limiting house sizes is difficult to implement at the local level, and the trend for larger homes is commonplace across the Province, on several occasions, Council lobbied the Province to establish ALR house size maximum regulations as the issue has

Provincial implications, and the establishment of consistent regulation is within the Ministry's mandate of preserving agricultural lands for agricultural production.

In 2011, the Ministry of Agriculture released a discussion paper entitled "Regulating the Siting and Size of Residential Uses in the ALR" and requested feedback from local governments. Richmond City Council and staff provided feedback and requested that the Province establish regulations in the Agricultural Land Commission Act rather than establish guidelines as guidelines are unenforceable and may be inconsistently applied.

In 2013, despite this request, the Ministry released a set of Guidelines entitled "Guide for Bylaw Development in Farming Areas". The Guide provided guidelines for municipalities to consider amending their zoning bylaws to manage farm areas in the ALR, including maximum dwelling unit setbacks from the road, farm home plate size, and house size. In 2015, the Guide was updated to include changes to the appendix and setbacks for farm buildings.

In July 2016, with no Ministry ALR house size and farm home plate regulations, the issue of managing houses in the ALR in Richmond was brought to the attention of Planning Committee when Building Approvals staff advised that they had cancelled a Building Permit application for a house in the ALR, which proposed a floor area of 3,809 m<sup>2</sup> (41,000 ft<sup>2</sup>) and 21 bedrooms. The Building Permit cancellation prompted Council to send letters to both the ALC and the Ministry, to again request the Ministry to establish provincial regulations to control the maximum house size and location of houses in the ALR. Throughout the Province, the Ministry is responsible for establishing ALR regulations and the Agricultural Land Commission (ALC) is responsible for enforcing them. The Ministry responded by indicating that they would not establish ALR house size regulations. The ALC indicated that they would only assist municipalities in interpreting the Guidelines. Staff's assessment is that the Provincial government and agencies are highly unlikely to move ahead with the necessary province-wide regulations at this time.

On November 22, 2016, Planning Committee requested staff to examine the issue further and prepare a report on options to limit the size of homes in agricultural areas based on the Ministry's Guidelines and the Corporation of Delta's Agriculture (A1) zone.

On December 1, 2016, at the City's request, City staff met with ALC and Ministry senior staff to again request them to establish province-wide regulations, to manage house size and location in the provincial ALR as:

- a) Limiting ALR large house size is not unique to Richmond, the trend is increasing and will not go away, and many municipalities are facing the same problem in the Province;
- b) The Province has an ongoing and long term responsibility to protect and enhance agricultural viability in the ALR, and by establishing such consistent regulations, not Guidelines, would greatly assist in achieving these objectives;
- c) Varied local government regulations would not promote consistency across the Province; and

d) Uniform provincial regulations would discourage ALR land speculation and speculators from leapfrogging their large house size proposals to municipalities, which, either do not limit house size and location in the ALR, or allow larger houses with fewer restrictions.

Despite these reasons that this issue be addressed by the Province by establishing province-wide regulations, which could be consistently applied and enforced across the ALR, both the ALC and Ministry senior staff indicated that the Ministry Guidelines are sufficient and they are unwilling to establish province-wide regulations at this time.

### Analysis

### House Size Trends in the ALR

In 2010, the average total floor area of houses in the ALR within Richmond was 681 m<sup>2</sup> (7,329 ft<sup>2</sup>) and by 2015, it increased to 1,123 m<sup>2</sup> (12,087 ft<sup>2</sup>). The trend is for increasingly large house construction in the ALR.

Without Provincial regulations to uniformly control the ALR maximum house size and location, house size trends in the ALR may increase.

### Summary of the Ministry's Guidelines, Delta's Regulations and Richmond's Regulations

Attachment 1 provides a summary of house size regulations from the Ministry of Agriculture's guidelines, the Corporation of Delta's A1 zone, and the City of Richmond's AG1 zone. The residential uses described below include: (1) the principal dwelling unit, (2) additional dwelling units (for full-time farm workers), and (3) seasonal farm labour accommodation, as well as their accessory buildings (e.g., garage, shed) and accessory structures (e.g., swimming pools, tennis courts). As non-residential and farm-related buildings (e.g., barns, greenhouses) are beyond the scope of this report; the regulations remain the same in the attached draft bylaws.

### 1. Ministry of Agriculture Guidelines

The Ministry of Agriculture's "Guide for Bylaw Development in Farming Areas" (2015) outlines three options for addressing the impacts of residential development on ALR land. These are:

- 1. restricting the size of dwelling units on a farm;
- 2. regulating the siting of residential uses; and
- 3. restricting the size of the farm home plate.

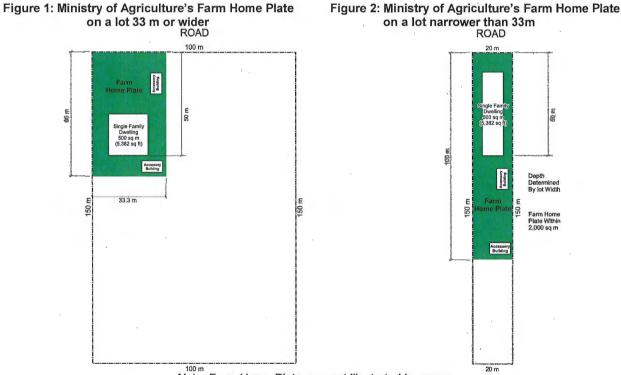
The three can work together to minimize residential development on agricultural lands and increase farm viability.

*Maximum Farm Home Plate:* The Guide defines the term 'farm home plate' as that portion of a lot that consists of a principal dwelling unit, any additional dwelling units, any residential accessory buildings (e.g., garage, shed) or accessory structures (e.g., artificial ponds, tennis courts, swimming pools). The farm home plate also includes driveways and landscaping.

The Guide suggests that the maximum size of the farm home plate should be  $2,000 \text{ m}^2 (21,528 \text{ ft}^2)$  for the principal dwelling unit, plus  $1,000 \text{ m}^2 (10,764 \text{ ft}^2)$  for each additional dwelling unit where permitted, plus another  $35 \text{ m}^2 (376.7 \text{ ft}^2)$  for each occupant of a seasonal farm labour accommodation where permitted. All residential accessory buildings and accessory structures, including seasonal farm labour accommodation must be located on a farm home plate and cannot be split into multiple farm home plates. Figures 1 and 2 illustrate how a farm home plate works. For a corner lot, the location of the farm home plate would be determined by the location of the permitted road access.

- 5 -

*Maximum Setbacks (Siting):* The Guide suggests that residential building setbacks should be as close as possible to the road. On lots that are 33 m (108 ft) or wider, the maximum depth of the farm home plate is suggested to be 60 m (197 ft) as depicted in Figure 1. On lots that are narrower than 33 m (108 ft), the Guide suggests that the maximum depth of a farm home plate may exceed 60 m (197 ft), up to the maximum farm home plate area as illustrated in Figure 2. The Guide suggests that all dwelling units must remain within the 50 m (164 ft) maximum setback regardless of lot width, which is consistent with Richmond's current zoning regulations.



Note: Farm Home Plate concept illustrated in green. Overall farm home plate to not exceed 2000  $m^2$  regardless of lot width.

*Maximum Floor Area*: The Guide suggests that the maximum floor area for a dwelling unit be the lesser of a floor area commensurate with urban areas or  $500 \text{ m}^2 (5,382 \text{ ft}^2)$  for a principal dwelling unit, up to  $300 \text{ m}^2 (3,229 \text{ ft}^2)$  for each additional dwelling unit where permitted, and up to  $15 \text{ m}^2 (161.5 \text{ ft}^2)$  for each occupant of a seasonal farm labour accommodation where permitted as shown in Table 1. For a floor area to be commensurate with urban areas, the Guide suggests using the density calculations commonly found in urban residential zones. For Richmond, this would be the RS1 zone. If the floor area ratio from the RS1 zone were used, a property in the

ALR would require a lot size of 1,279.6 m<sup>2</sup> (13,767 ft<sup>2</sup>) in order to achieve the suggested maximum principal residential floor area of 500 m<sup>2</sup> (5,382 ft<sup>2</sup>).

Table 1. Ministry of Agriculture's Maximum Floor Area Guidennes			
Type of Dwelling	Maximum Floor Area		
Principal Dwelling Unit (one per lot)	<ul> <li>Lesser of floor area:</li> <li>commensurate with urban areas or</li> <li>a maximum of 500 m<sup>2</sup> (5,382 ft<sup>2</sup>)</li> </ul>		
Additional Dwelling Unit (for full time workers on the farm where permitted by the local government)	300 m <sup>2</sup> (3,229 ft <sup>2</sup> ) (Guidelines do not specify the maximum number of additional dwelling units; this would be up to the local government)		
Seasonal Farm Labour Accommodation (one building is permitted when the farmer has justified to the local government that seasonal workers are needed)	15 m <sup>2</sup> (161.5 ft <sup>2</sup> ) for each occupant up to a maximum building size of 400 m <sup>2</sup> (4,305 ft <sup>2</sup> )		
Residential Accessory Buildings (e.g., garage, shed, covered pool)	Not regulated for size		


Table 1: Ministry of Agriculture's Maximum Floor Area Guidelines

### 2. Corporation of Delta's A1 Zone

The Corporation of Delta updated their Agriculture (A1) zone in 2007, prior to the publication of the Ministry's Guidelines noted above. The regulations in the Delta Zoning Bylaw use the recommended three approaches to limiting house sizes.

*Maximum Farm Home Plate:* The term farm home plate in Delta's bylaw is very similar to the Ministry's definition of farm home plate, but indicates that the septic tank for a dwelling unit is included in the farm home plate. The maximum farm home plate area is  $3,600 \text{ m}^2 (38,750 \text{ ft}^2)$  for the principal dwelling unit. As Delta allows one additional dwelling unit for a full-time farm worker regardless of the size of the lot, the maximum farm home plate area for two dwelling units is  $5,000 \text{ m}^2 (53,819.5 \text{ ft}^2)$ . An additional farm home plate of up to  $1,400 \text{ m}^2 (15,069 \text{ ft}^2)$  is permitted for a seasonal farm labour accommodation where permitted. This would allow an absolute maximum farm home plate of  $6,400 \text{ m}^2 (68,889 \text{ ft}^2)$ .

*Maximum Setbacks (Siting):* Delta's A1 zone has a maximum buildable setback of 50 m (164 ft) for all dwelling units from the road. A maximum farm home plate depth of 60 m (197ft) is permitted for all accessory structures and buildings to allow for a 10 m (32.8 ft) backyard as shown in Figure 3. A maximum farm home plate depth of 100 m (326 ft) is allowed if the farm home plate is located on the same parcel as a contiguous seasonal farm labour accommodation.



#### Figure 3: Corporation of Delta's Farm Home Plate and Floor Area on a lot less than 8 ha

-7-

Note: A maximum floor area of  $465 \text{ m}^2 (5,005 \text{ ft}^2)$  is allowed for a single family dwelling on lots 8 ha (20 acres) or greater

*Maximum Floor Area:* The following maximum residential floor areas outlined in Table 2 are allowed in Delta's A1 zone.

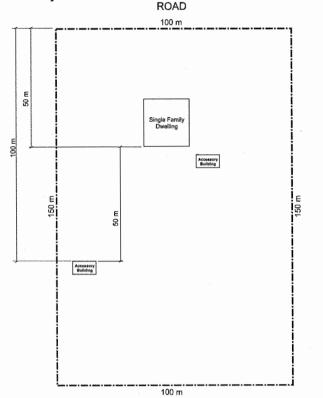
Type of Dwelling	Lots < 8 ha (20 acres) in area	Lots 8 ha or greater in area
Single Family Dwelling (one per lot)	330 m <sup>2</sup> (3,552 ft <sup>2</sup> )	465 m <sup>2</sup> (5,005 ft <sup>2</sup> )
Additional Single Family Dwelling (for full time workers on the farm where permitted; no more than one is permitted per lot)	180 m <sup>2</sup> (1,937.5ft <sup>2</sup> )	233 m <sup>2</sup> (2,508 ft <sup>2</sup> )
Seasonal Farm Labour Accommodation (one building permitted where approved)	10 m <sup>2</sup> (107.6 ft <sup>2</sup> ) regardless of lot size for each occupant up to a maximum of 420 m <sup>2</sup> for 42 workers	
Residential Accessory Buildings	Not regulated for size	

Table 2: Corporation	n of Delta's	Maximum	<b>Floor Are</b>	a Regulations

### 3. City of Richmond's AG1 Zone

*Maximum Setbacks (Siting):* Implemented prior to the Ministry's Guidelines, a maximum buildable setback of 50 m (164 ft) from the road is permitted for a dwelling unit as illustrated in Figure 4. The distance between the dwelling unit and any residential accessory building or accessory structure must be between 1.2 m–50 m (4 ft–164 ft), which may extend the depth of residential development to more than 100 m (328 m). Additional seasonal farm labour accommodation must be within the 50 m (164 ft) buildable setback from the road.

*Maximum Floor Area:* The City imposes a maximum floor area ratio in the AG1 zone of 0.6 for both residential and farm buildings (0.75 floor area ratio if this includes greenhouses provided that 0.7 is used for greenhouses) for the entire farm parcel as shown in Table 3. The maximum house size would increase with the lot area. With respect to seasonal farm labour accommodation, a minimum floor area for each occupant is  $10 \text{ m}^2$  (107.6 ft<sup>2</sup>) up to a maximum building size of 400 m<sup>2</sup> (4,305.5 ft<sup>2</sup>) where permitted.



## Figure 4: City of Richmond's Buildable Setback on Farm Parcel

Table 3: City of Richmond's maximum floor area

Type of Dwelling	Maximum Floor Area
All principal and accessory residential and farm buildings on the parcel	0.60 FAR
All residential and farm buildings on the parcel (with greenhouses)	0.75 FAR, of which at least 0.70 FAR must be used for greenhouses
Seasonal Farm Labour Accommodation	Minimum floor area for each occupant is 10 $m^2$ (107.6 ft <sup>2</sup> ) up to a maximum building size of 400 $m^2$ (4,305.5 ft <sup>2</sup> ) where permitted

Additional Dwelling Units: Richmond's AG1 zone allows for additional dwelling units for fulltime farm workers for a farm operation provided that the need is justified by a professional agrologist. One additional dwelling unit may be considered on a lot between 8 ha - 25 ha (20 acres - 61.7 acres), two additional dwelling units may be considered on a lot between 25 ha -30 ha (61.7 acres -74 acres) and three additional dwelling units may be considered on a lot over 30 ha (74 acres). Seasonal Farm Labour Accommodation: Seasonal farm labour accommodation is only permitted in Richmond's AG3 zone within the ALR. The property must be designated as Agriculture in the Official Community Plan (OCP), and classified as farm under the BC Assessment Act. Only one seasonal farm labour accommodation is permitted per farm operation which must be located on the same lot as an existing dwelling unit. The property must have a minimum farm operation size of 8.09 ha (20 acres), the building used for seasonal farm labour accommodation cannot exceed 400 m<sup>2</sup> (4,305.5 ft<sup>2</sup>), and a maximum of 40 occupants is permitted. To date, there are no properties zoned as AG3.

### 4. Options and Draft Bylaws

To address the referral, staff have prepared four draft bylaw options for consideration, as follows:

- Option 1 Bylaw 9665 (Attachment 2) is based on the Ministry of Agriculture Guidelines to control house size, farm home plate and setbacks and would:
  - i. maintain a maximum buildable setback for a dwelling unit at 50 m (164 ft);
  - ii. establish a maximum buildable setback for all residential accessory buildings and structures for lots 33 m (108 ft) or wider at 60 m (197 ft);
  - iii. allow the maximum buildable setback for all residential accessory buildings and structures for lots less than 33 m (108 ft) wide to exceed 60 m (197 ft), up to the maximum farm home plate area;
  - iv. limit the farm home plate for a principal dwelling unit to  $2,000 \text{ m}^2 (21,527 \text{ ft}^2)$ , plus  $1000 \text{ m}^2 (10,764 \text{ ft}^2)$  for each additional dwelling unit, plus  $35 \text{ m}^2 (376.7 \text{ ft}^2)$  for each occupant of a seasonal farm labour accommodation where permitted; and
  - v. limit the floor area for:
    - a principal dwelling unit to  $500 \text{ m}^2 (5,382 \text{ ft}^2)$ ,
    - 300 m<sup>2</sup> (3,229 ft<sup>2</sup>) for each additional dwelling unit,
    - $-15m^2$  (1,236 ft<sup>2</sup>) for each occupant of a seasonal farm labour accommodation where permitted.
- Option 2 Bylaw 9666 (Attachment 3) is based on the Ministry of Agriculture Guidelines to control only house size and would:
  - i. limit the floor area for a principal dwelling unit to  $500 \text{ m}^2 (5,382 \text{ ft}^2)$ ;
  - ii. allow  $300 \text{ m}^2$  (3,229 ft<sup>2</sup>) for each additional dwelling unit; and
  - iii. allow  $15m^2$  (1,236 ft<sup>2</sup>) for each occupant of a seasonal farm labour accommodation where permitted.

- Option 3 Draft Bylaw 9678 (Attachment 4) is based on the Corporation of Delta's A1 zoning regulations to manage house size, farm home plate and setbacks) and would:
  - i. maintain a maximum buildable setback for a dwelling unit at 50m (164 ft), and 100m (328 ft) for a seasonal farm labour accommodation;
  - ii. establish a maximum buildable setback for all residential accessory buildings and structures at 60 m (197 ft);
  - iii. limit the farm home plate for a principal dwelling unit to 3,500 m<sup>2</sup> (38,750 ft<sup>2</sup>), 5,000m<sup>2</sup> (58,819 ft<sup>2</sup>) for any additional dwelling units, and an additional 1,400 m<sup>2</sup> (15,069 ft<sup>2</sup>) for a seasonal farm labour accommodation where permitted;
  - iv. on lots less than 8 ha (20 ac.) limit the floor area of a principal dwelling unit to 330m<sup>2</sup> (3,552 ft<sup>2</sup>); and
  - v. on lots 8 ha (20 ac.) or greater:
    - limit the floor area of a principal dwelling unit to  $465 \text{ m}^2 (5,005 \text{ ft}^2)$ ;
    - allow 233  $m^2$  (2,508 ft<sup>2</sup>) for each additional dwelling unit; and
    - allow  $10 \text{ m}^2 (107 \text{ ft}^2)$  for each occupant of a seasonal farm labour accommodation where permitted.
- Option 4 Bylaw 9679 (Attachment 5) is based on the Corporation of Delta's A1 zoning regulations to control only house size and would:
  - i. on lots less than 8 ha (20 ac.) limit the floor area of a principal dwelling unit to 330m<sup>2</sup> (3,552 ft<sup>2</sup>);
  - ii. on lots 8 ha (20 ac.) or greater:
    - limit the floor area of a principal dwelling unit to  $465 \text{ m}^2 (5,005 \text{ ft}^2)$ ;
    - allow 233  $m^2$  (2,508 ft<sup>2</sup>) for each additional dwelling unit; and
    - allow  $10 \text{ m}^2 (107 \text{ ft}^2)$  for each occupant of a seasonal farm labour accommodation where permitted.

Each draft Bylaw incorporates the respective regulations from the Ministry's Guidelines and the Corporation of Delta's A1 zone, and complements Richmond's Zoning Bylaw (e.g., definitions, floor area exemptions).

All four draft Bylaws use terminology that is consistent with the City's Zoning Bylaw. Further, the draft Bylaws do not establish a size limit for residential accessory buildings and structures, as neither the Ministry Guidelines or Delta's A1 zone address the matter. See the Public Consultation Section below regarding how this matter may be addressed.

## PLN - 265

5251835

For clarification, the two draft Bylaws (i.e., Bylaw 9665 – Attachment 2, and Bylaw 9678 – Attachment 4) that address farm home plate would include the following in the farm home plate area:

- principal dwelling unit, additional dwelling unit(s) and any accessory buildings or accessory structures,
- driveways, decorative landscaping, artificial ponds not serving drainage, irrigation needs or aquaculture use, and
- sewerage septic tanks and field.

### Non-Conforming Uses

If any bylaw is adopted that limits the size and footprint of residential buildings, legal nonconforming status would apply to all existing buildings and structures as per the *Local Government Act*. This means that any new development will need to conform to the adopted bylaw, but existing development is acknowledged to be lawfully in existence before a new zoning bylaw comes into effect.

#### **Public Consultation**

As the issue of regulating house size, farm home plate and setbacks, as well as the size of residential accessory buildings in the ALR, is anticipated to be controversial, staff recommend holding one public consultation open house at City Hall and seeking comments from the Agricultural Advisory Committee (AAC) in March 2017, and reporting back to Planning Committee afterwards. The March meetings are proposed to avoid any conflicts with other public consultations scheduled in February (e.g., House Massing Review, Tree Protection Bylaw Information Sessions). Staff also recommend consulting regarding the size of residential accessory buildings, as none of the proposed bylaws address the matter and clarity is needed. Staff will prepare appropriate residential accessory building size options for public comment during the consultation.

### **Financial Impact**

None.

### Conclusion

The report responds to the referral made by Planning Committee to examine house size limitations as recommended by the Ministry of Agriculture's "Guide for Bylaw Development in Farming Area", and the Corporation of Delta's regulations under the Agriculture (A1) zone. Draft bylaws reflecting the Ministry's suggested guidelines and Delta's A1 zone are attached for information.

John Hopkins Senior Planner (604-276-4279)

#### JH:cas

- Att. 1: Comparison of Buildable Setback, Home Plate and House Size Limitations
  - 2: Draft Bylaw 9665 based on the Ministry of Agriculture's Guidelines to manage house size, farm home plate and setbacks
  - 3: Draft Bylaw 9666 based on the Ministry of Agriculture's Guidelines to manage house size only
  - 4: Draft Bylaw 9678 based on the Corporation of Delta's A1 Zone to manage house size, farm home plate and setbacks
  - 5: Draft Bylaw 9679 based on the Corporation of Delta's A1 Zone to manage house size only

he Plate and House Size	
f Buildable Setback. Hom	
Comparison o	

Item to Regulate	Type of Structures	Ministry of Agriculture	<b>Corporation of Delta</b>	elta	City of Richmond
Buildable Setback	All dwelling units including seasonal farm labour accommodation	50 m (164 ft)	50 m (164 ft) for a dwelling unit, and 100m (328 ft) if a dwelling unit with seasonal farm labour accommodation	ing unit, velling labour	50 m (164 ft)
(Maximum)	Accessory residential buildings and structures	60 m (197 ft)	60 m (197 ft)		Distance between dwelling unit and accessory building from 1.2m- 50 m (4ft -164 ft).
	Principal Dwelling Unit (one per lot)	The lesser of a footprint commensurate with urban areas or 2000 m <sup>2</sup> (21,528 ft <sup>2</sup> )	3,500 m <sup>2</sup> (38,750 ft <sup>2</sup> )		
Farm Home Plate (Maximum)	Additional Dwelling Unit(s)	Plus 1000 $m^2$ (10,764 ft <sup>2</sup> ) for each additional dwelling unit (where permitted by the local government)	Plus 1,500 m <sup>2</sup> (16,145 ft <sup>2</sup> ) if there are two dwelling units (only one additional dwelling unit permitted for a full-time farm worker)	(*) if there inly one permitted er)	The Farm Home Plate is not currently regulated in the Richmond Zoning Bylaw.
N - 26	Seasonal Farm Labour Accommodation	Plus 35 $m^2$ (376.7 ft <sup>2</sup> ) for each temporary worker's residence up to 1,400 $m^2$ (15,069 ft <sup>2</sup> ) (where permitted by the local government)	Plus 1,400 $m^2$ (15,069 ft <sup>2</sup> ) (only one building permitted on a lot size greater than 8 ha)	ار) (only n a lot	
	Principal Dwelling Unit (one per lot)	Lesser of a floor area commensurate with urban areas or 500 m <sup>2</sup> (5,382 ft <sup>2</sup> )	330 m²         465 m²           (3,552tf²) on         (5,005ff²           lots less than         lots 8 ha           8ha (20 acres)         greater	465 m² (5,005ft²) on lots 8 ha or greater	A maximum 0.60 floor area ratio (FAR) for residential and farm buildings, except where greenhouses are located on the
House Size (Maximum Floor Area)	Additional Dwelling Unit(s)	$300 \text{ m}^2$ (3,229 ft <sup>2</sup> ) for each additional dwelling unit (where permitted by the local government)	180m <sup>2</sup> (1,937ft <sup>2</sup> ) 233 m <sup>2</sup> on lots less than lots 8ha 8 ha (20 acres) greater	233 m <sup>2</sup> (2,508ft²) on lots 8ha or greater	lot, in which case the maximum FAR would be 0.75, of which at least 0.70 FAR must be used for greenhouses.
	Seasonal Farm Labour Accommodation	15 $m^2$ (161 ft <sup>2</sup> ) for each occupant of a seasonal farm labour accommodation up to 400 $m^2$ (4,305ft <sup>2</sup> ) (where permitted by the local government)	10 m <sup>2</sup> (107 ft <sup>2</sup> ) for each occupant of a seasonal farm labour accommodation up to 420 m <sup>2</sup> (4,520 ft <sup>2</sup> ) (only one building permitted on a lot size greater than 8 ha)	occupant ur 20 m <sup>2</sup> ding reater	400 $m^2$ (4,305.5 ft <sup>2</sup> ) (only one building permitted on a lot size greater than 8 ha; subject to rezoning to AG3)
Farm-Related Buildings (e.g. barns, stables)	e.g. barns, stables)	Permitted subject to local government setback regulations	Permitted subject to setback and site coverage regulations	oack and s	Permitted subject to 0.6 FAR and setback regulations

PLN - 268

# **ATTACHMENT 1**

5251835



City of Richmond

House Size Regulations in the Agricultural Land Reserve – Based on Ministry of Agriculture Guidelines

# **Bylaw 9665**

# Richmond Zoning Bylaw 8500 Amendment Bylaw 9665 (House Size, Farm Home Plate and Setback Regulations in the Agricultural Land Reserve)

The Council of the City of Richmond, in open meeting assembled, enacts as follows:

1. Richmond Zoning Bylaw 8500, as amended, is further amended at Section 3.4 by adding the following definition of "**farm home plate**", in alphabetical order:

"Farm home plate means the portion of a lot including or located between a principal dwelling unit, additional dwelling unit(s), and any accessory buildings or accessory structures, including driveways to dwelling unit(s), decorative landscaping, artificial ponds not serving farm drainage, irrigation needs or aquaculture use, and sewerage septic tanks and field.

**Farm home plate setback** means the distance that the rear of a **farm home plate** may be set back from a **lot** line or any other features specified by this Bylaw."

2. Richmond Zoning Bylaw 8500, as amended, is further amended by deleting Section 14.1.4. (Permitted Density) and replacing it with the following:

### "14.1.4 Permitted Density

- 1. The maximum **floor area** is:
  - a) the lesser of
    - i. the **floor area ratio** of 0.55 applied to a maximum of 464.5  $m^2$  of the **lot area**, together with 0.30 applied to the balance of the **lot area** in excess of 464.5  $m^2$ , or
    - ii.  $500 \text{ m}^2$ ,

for a principal dwelling unit;

- b)  $300 \text{ m}^2$  for each additional **dwelling unit**, where permitted as per Section 14.1.4.5; and
- c)  $15 \text{ m}^2$  for each occupant of a seasonal farm labour accommodation.

## PLN - 269

- 2. The maximum floor area ratio is 0.60, except where greenhouses are located on the lot, in which case the maximum floor area ratio is 0.75, of which at least 0.70 floor area ratio must be used for greenhouses.
- 3. The maximum area of the **farm home plate** is:
  - a)  $2,000 \text{ m}^2$  for a **principal dwelling unit**; and
  - b)  $1000 \text{ m}^2$  for each **dwelling unit** where permitted as per Section 14.1.4.5; and
  - c)  $35 \text{ m}^2$  for each occupant of a seasonal farm labour accommodation where permitted.
- 4. The maximum **density** is one **principal dwelling unit** per **lot**.
- 5. The following additional **dwelling units** for full-time farm workers for a **farm operation** employed on the **lot** in question are permitted provided that the need for the additional **dwelling units** is justified by a certified professional registered with the BC Institute of Agrologists (P.Ag) and that the **lot** has the **lot area** specified below:
  - a) 1 additional **dwelling unit** on a lot between 8.0 ha and 25.0 ha; or
  - b) 2 additional **dwelling units** on a lot between 25.0 ha and 30.0 ha; or
  - c) 3 additional **dwelling units** on a lot over 30.0 ha.
- 6. For lots zoned AG4, the maximum floor area ratio is 0.11."
- 3. Richmond Zoning Bylaw 8500, as amended, is further amended by deleting Section 14.1.6. (Yards & Setbacks) and replacing it with the following:

### "14.1.6 Yards & Setbacks

- 1. The maximum farm home plate setback from the front lot line to the rear of the farm home plate is 60 m. A property with a lot width less than 33 m are exempted from the 60 m farm home plate setback for the farm home plate from the front lot line; however, the farm home plate must be located at the front of the lot to a maximum of  $2,000 \text{ m}^2$ .
- 2. No portion of a single detached housing building, including any additional dwelling units, shall be located further than 50.0 m from a constructed public road abutting the property. On a corner lot or double fronting lot, the 50.0 m setback from a constructed public road abutting the property shall be determined based on the location of the permitted access to the single detached housing building or additional dwelling unit(s).
- 3. The minimum yards for single detached housing, including any additional dwelling units and all accessory buildings or accessory structures to the single detached housing are:

### **PLN - 270**

- a) 6.0 m in the **front yard**;
- b) on an interior lot, 1.2 m on one interior side yard and
  - i) 3.0 m on the other **interior side yard** for **lots** less than 0.8 ha; or
  - ii) 6.0 m on the other interior side yard for lots of 0.8 ha or more;
- c) on a corner lot, 1.2 m on the interior side yard and 3.0 m on the exterior side yard regardless if the lot is less than 0.8 ha or is 0.8 ha or more; and
- d) 10.0 m in the rear yard for single detached housing, including any additional dwelling units.
- 4. All accessory buildings or accessory structures to the single detached housing shall have a minimum building separation space of 1.2 m.
- 5. The minimum yards for all agricultural buildings and structures for:
  - a) **front yard** and **exterior side yard** is:
    - i) 15.0 m for mushroom barns, livestock barns, poultry brooder houses, confined livestock areas, fur farming sheds, livestock shelters, milking facilities, stables and hatcheries; and
    - ii) 7.5 m for all other agricultural buildings and structures.
  - b) **interior side yard** and **rear yard** is:
    - i) 15.0 m for livestock barns, poultry brooder houses, confined livestock areas, fur farming shelters, livestock sheds, milking facilities, stables and hatcheries;
    - ii) 7.5 m for mushroom barns, apiculture hives, honey houses and shelters; and
    - iii) 4.5 m for all other agricultural buildings and structures.
- 6. For lots zoned AG4, the minimum setbacks for buildings and structures are:
  - a) 20 m for west and east **setbacks**;
  - b) 18 m for south **setbacks**; and
  - c) 13 m for north setbacks.
- 7. For lots zoned AG4, the minimum setbacks for accessory buildings and structures is 9 m to all property lines."

## PLN - 271

4. This Bylaw may be cited as "Richmond Zoning Bylaw 8500, Amendment Bylaw 9665".

FIRST READING

PUBLIC HEARING

SECOND READING

THIRD READING

ADOPTED



MAYOR

CORPORATE OFFICER



House Size Regulations in the Agricultural Land Reserve – Based on Ministry of Agriculture Guidelines (house size only)

Bylaw 9666

# Richmond Zoning Bylaw 8500 Amendment Bylaw 9666 (House Size Regulations in the Agricultural Land Reserve)

The Council of the City of Richmond, in open meeting assembled, enacts as follows:

1. Richmond Zoning Bylaw 8500, as amended, is further amended by deleting Section 14.1.4. (Permitted Density) and replacing it with the following:

### "14.1.4 Permitted Density

- 1. The maximum **floor area** is:
  - a) the lesser of
    - i. the **floor area ratio** of 0.55 applied to a maximum of 464.5 m<sup>2</sup> of the **lot area**, together with 0.30 applied to the balance of the **lot area** in excess of 464.5 m<sup>2</sup>, or
    - ii.  $500 \text{ m}^2$ ,

### for a principal dwelling unit;

- b)  $300 \text{ m}^2$  for each additional **dwelling unit**, where permitted as per Section 14.1.4.4; and
- c)  $15 \text{ m}^2$  for each occupant of a seasonal farm labour accommodation.
- 2. The maximum **floor area ratio** is 0.60, except where greenhouses are located on the lot, in which case the maximum **floor area ratio** is 0.75, of which at least 0.70 **floor area ratio** must be used for greenhouses.
- 3. The maximum **density** is one **principal dwelling unit** per **lot**.
- 4. The following additional **dwelling units** for full-time farm workers for a **farm operation** employed on the **lot** in question are permitted provided that the need for the additional **dwelling units** is justified by a certified professional registered with the BC Institute of Agrologists (P.Ag) and that the **lot** has the **lot area** specified below:
  - a) 1 additional **dwelling unit** on a lot between 8.0 ha and 25.0 ha; or
  - b) 2 additional dwelling units on a lot between 25.0 ha and 30.0 ha; or

Bylaw 9666

Page 2

c) 3 additional **dwelling units** on a lot over 30.0 ha.

5. For lots zoned AG4, the maximum floor area ratio is 0.11."

4. This Bylaw may be cited as "Richmond Zoning Bylaw 8500, Amendment Bylaw 9666".

MAYOR

CORPORATE OFFICER



House Size Regulations in the Agricultural Land Reserve – Based on Delta's Zoning Bylaw

**Bylaw 9678** 

# Richmond Zoning Bylaw 8500 Amendment Bylaw 9678 (House Size, Farm Home Plate and Setback Regulations in the Agricultural Land Reserve)

The Council of the City of Richmond, in open meeting assembled, enacts as follows:

1. Richmond Zoning Bylaw 8500, as amended, is further amended at Section 3.4 by adding the following definition of "**farm home plate**", in alphabetical order:

"Farm home plate means the portion of a lot including or located between a principal dwelling unit, additional dwelling unit(s), and any accessory buildings or accessory structures, including driveways to dwelling unit(s), decorative landscaping, artificial ponds not serving farm drainage, irrigation needs or aquaculture use, and sewerage septic tanks and field.

**Farm home plate setback** means the distance that the rear of a **farm home plate** may be set back from a **lot** line or any other features specified by this Bylaw."

2. Richmond Zoning Bylaw 8500, as amended, is further amended by deleting Section 14.1.4. (Permitted Density) and replacing it with the following:

### "14.1.4 Permitted Density

1. The maximum **floor area** is:

- a)  $330m^2$  for a **principal dwelling unit** on a **lot** less than 8 ha in area;
- b)  $465m^2$  for a **principal dwelling unit** on a **lot** 8 ha or greater in area;
- c)  $233 \text{ m}^2$  for each additional **dwelling unit**, where permitted as per Section 14.1.4.5; and
- d)  $10 \text{ m}^2$  for each occupant of a seasonal farm labour accommodation.
- 2. The maximum **floor area ratio** is 0.60, except where greenhouses are located on the lot, in which case the maximum **floor area ratio** is 0.75, of which at least 0.70 **floor area ratio** must be used for greenhouses.

- 3. The maximum area of a **farm home plate** is:
  - a)  $3,600 \text{ m}^2$  for a **principal dwelling unit**; or
  - b) 5,000 m<sup>2</sup> if there is a **principal dwelling unit** and any additional **dwelling unit(s)** where permitted as per Section 14.1.4.5; and
  - c)  $1,400 \text{ m}^2$  for a seasonal farm labour accommodation where permitted.
- 4. The maximum **density** is one **principal dwelling unit** per **lot**.
- 5. The following additional **dwelling units** for full-time farm workers for a **farm operation** employed on the **lot** in question are permitted provided that the need for the additional **dwelling units** is justified by a certified professional registered with the BC Institute of Agrologists (P.Ag) and that the **lot** has the **lot area** specified below:
  - a) 1 additional **dwelling unit** on a **lot** between 8.0 ha and 25.0 ha; or
  - b) 2 additional **dwelling units** on a **lot** between 25.0 ha and 30.0 ha; or
  - c) 3 additional **dwelling units** on a **lot** over 30.0 ha.
- 6. For lots zoned AG4, the maximum floor area ratio is 0.11."
- 3. Richmond Zoning Bylaw 8500, as amended, is further amended by deleting Section 14.1.6. (Yards & Setbacks) and replacing it with the following:

#### "14.1.6 Yards & Setbacks

- 1. The maximum farm home plate setback from the front lot line to the rear of the farm home plate is 60 m. Where a farm home plate accommodates a dwelling unit and seasonal farm labour accommodation, the maximum combined farm home plate setback from the front lot line to the rear of the farm home plate is 100 m.
- 2. No portion of a single detached housing building, including any additional dwelling units, shall be located further than 50.0 m from a constructed public road abutting the property. On a corner lot or double fronting lot, the 50.0 m from a constructed public road abutting the property shall be determined based on the location of the permitted access to the single detached housing building or additional dwelling unit(s).
- 3. The minimum yards for single detached housing, including any additional dwelling units and all accessory buildings or accessory structures to the single detached housing are:
  - a) 6.0 m in the **front yard**;

- b) on an interior lot, 1.2 m on one interior side yard and
  - i) 3.0 m on the other **interior side yard** for **lots** less than 0.8 ha; or
  - ii) 6.0 m on the other interior side yard for lots of 0.8 ha or more;
- c) on a corner lot, 1.2 m on the interior side yard and 3.0 m on the exterior side yard regardless if the lot is less than 0.8 ha or is 0.8 ha or more; and
- d) 10.0 m in the rear yard for single detached housing, including any additional dwelling units.
- 4. All accessory buildings or accessory structures to the single detached housing shall have a minimum building separation space of 1.2 m.
- 5. The minimum yards for all agricultural buildings and structures for:
  - a) **front yard** and **exterior side yard** is:
    - i) 15.0 m for mushroom barns, livestock barns, poultry brooder houses, confined livestock areas, fur farming sheds, livestock shelters, milking facilities, stables and hatcheries; and
    - ii) 7.5 m for all other **agricultural buildings and structures**.
  - b) **interior side yard** and **rear yard** is:
    - i) 15.0 m for livestock barns, poultry brooder houses, confined livestock areas, fur farming shelters, livestock sheds, milking facilities, stables and hatcheries;
    - ii) 7.5 m for mushroom barns, apiculture hives, honey houses and shelters; and
    - iii) 4.5 m for all other agricultural buildings and structures.
- 6. For lots zoned AG4, the minimum setbacks for buildings and structures are:
  - a) 20 m for west and east **setbacks**;
  - b) 18 m for south **setbacks**; and
  - c) 13 m for north **setbacks**.
- 7. For lots zoned AG4, the minimum setbacks for accessory buildings and structures is 9 m to all property lines."

Bylaw 9678

## 4. This Bylaw may be cited as "Richmond Zoning Bylaw 8500, Amendment Bylaw 9678".

FIRST READING

PUBLIC HEARING

SECOND READING

THIRD READING

ADOPTED



MAYOR

CORPORATE OFFICER



House Size Regulations in the Agricultural Land Reserve – Based on Delta's Zoning Bylaw (house size only)

# Bylaw 9679

# Richmond Zoning Bylaw 8500 Amendment Bylaw 9679 (House Size Regulations in the Agricultural Land Reserve)

The Council of the City of Richmond, in open meeting assembled, enacts as follows:

1. Richmond Zoning Bylaw 8500, as amended, is further amended by deleting Section 14.1.4. (Permitted Density) and replacing it with the following:

### "14.1.4 Permitted Density

- 1. The maximum **floor area** is:
  - a)  $330 \text{ m}^2$  for a **principal dwelling unit** on a **lot** less than 8 ha in area;
  - b)  $465 \text{ m}^2$  for a **principal dwelling unit** on a **lot** 8 ha or greater in area;
  - c)  $233 \text{ m}^2$  for each additional **dwelling unit**, where permitted as per Section 14.1.4.4; and
  - d)  $10 \text{ m}^2$  for each occupant of a seasonal farm labour accommodation.
- 2. The maximum **floor area ratio** is 0.60, except where greenhouses are located on the lot, in which case the maximum **floor area ratio** is 0.75, of which at least 0.70 **floor area ratio** must be used for greenhouses.
- 3. The maximum **density** is one **principal dwelling unit** per **lot**.
- 4. The following additional **dwelling units** for full-time farm workers for a **farm operation** employed on the **lot** in question are permitted provided that the need for the additional **dwelling units** is justified by a certified professional registered with the BC Institute of Agrologists (P.Ag) and that the **lot** has the **lot area** specified below:
  - a) 1 additional **dwelling unit** on a **lot** between 8.0 ha and 25.0 ha; or
  - b) 2 additional **dwelling units** on a **lot** between 25.0 ha and 30.0 ha; or
  - c) 3 additional **dwelling units** on a **lot** over 30.0 ha.
- 5. For lots zoned AG4, the maximum floor area ratio is 0.11."

4. This Bylaw may be cited as "Richmond Zoning Bylaw 8500, Amendment Bylaw 9679".

FIRST READING

PUBLIC HEARING

SECOND READING

THIRD READING

ADOPTED

 CITY OF RICHMOND
 APPROVED by
 APPROVED by Director or Solicitor
Jo

MAYOR

CORPORATE OFFICER